

Technical Data Data Sheet N1060, Rev. C

RoHS 🗭


81CNQ SERIES SCHOTTKY RECTIFIER

Applications

- Switching power supply
- Converters
- Free-Wheeling diodes
- Reverse battery protection

Features

- 175℃ T_J operation
- Center tap module
- Very Low forward voltage drop
- High purity, high temperature epoxy encapsulation for enhanced mechanical strength and moisture resistance
- High frequency operation
 Guard ring for enhanced ruggedness and long term reliability
- Low profile, high current package
- This is a Pb Free Device
- All SMC parts are traceable to the wafer lot
- Additional electrical and life testing can be performed upon request



Maximum Ratings (limiting values, at 25 °C unless otherwise specified)

Characteristics	Symbol	Condition	Max.	Units
Peak Repetitive Reverse Voltage Working Peak Reverse Voltage DC Blocking Voltage	V _{RRM} V _{RWM} V _R	-	35(81CNQ035) 40(81CNQ040) 45(81CNQ045)	V
Average Rectified Forward Current	I _{F (AV)}	50% duty cycle @T _c =141°C, rectangular wave form	40(Per Leg) 80(Per Device)	A
Peak One Cycle Non-Repetitive Surge Current(Per leg)	I _{FSM}	8.3 ms, half Sine pulse	950	А
Non-Repetitive Avalanche Energy (Peg leg)	Eas	T _J =25℃,I _{AS} =8A,L=1.7mH	54	mJ
Repetitive Avalanche Current(Peg leg)	I _{AR}	Current decaying linearly to zero in 1 µsec Frequency limited by T_J max. V_A =1.5× V_R typical	8	А

• China - Germany - Korea - Singapore - United States •

http://www.smc-diodes.com - sales@ smc-diodes.com •



Technical Data Data Sheet N1060, Rev. C

RoHS 🗭

Electrical Characteristics:

Characteristics	Symbol	Condition	Тур.	Max.	Units
Forward Voltage Drop (Per leg) *	V _{F1}	@ 40A, Pulse, T _J = 25 °C	0.59	0.68	V
(rei ieg)	V _{F2}	@ 40A, Pulse, T _J = 125 °C	0.53	0.60	V
Reverse Current (Per leg) *	I _{R1}	$@V_R = rated V_R T_J = 25 \circ C$	0.02	5	mA
	I _{R2}	$@V_R = rated V_R T_J = 125 \ ^{\circ}C$	5	45	mA
Junction Capacitance (Per leg)	CT	@V _R = 5V, T _C = 25 °C f _{SIG} = 1MHz	2160	2600	pF

* Pulse width < 300 μ s, duty cycle < 2%

Thermal-Mechanical Specifications:

Characteristics	Symbol	Condition	Specification	Units
Junction Temperature	TJ	-	-55 to +175	°C
Storage Temperature	T _{stg}	-	-55 to +175	°C
Typical Thermal Resistance Junction to Case (per leg)	R _{θJC}	DC operation	0.5	°C/W
Typical Thermal Resistance Junction to Case (per package)	R _{θJC}	DC operation	0.25	°C/W
Typical Thermal Resistance, case to Heat Sink	R _{θcs}	Mounting surface, smooth and greased	0.21	°C/W
Mounting Torque	ТМ	-	40(min) 58(max)	- Kg-cm

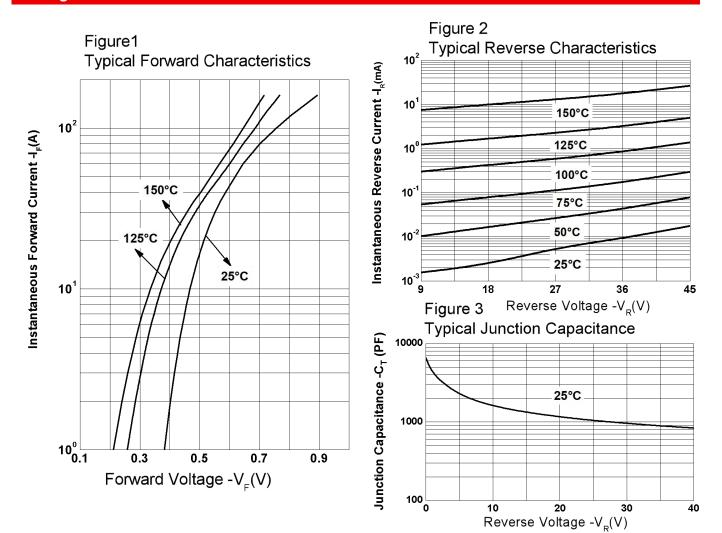
• http://www.smc-diodes.com - sales@ smc-diodes.com •



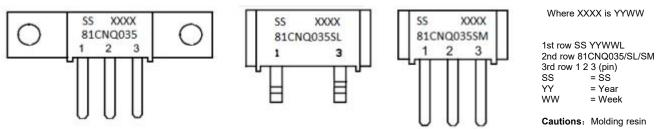
Data Sheet N1060, Rev. C



Ratings and Characteristics Curves



Marking Diagram



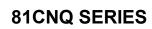
Epoxy resin UL:94V-0

China - Germany - Korea - Singapore - United States http://www.smc-diodes.com - sales@ smc-diodes.com -



Data Sheet N1060, Rev. C

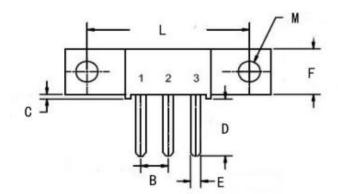
Ordering Information

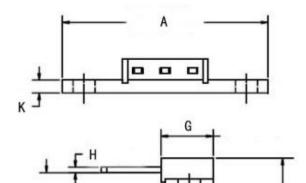




Device	Package	Approximate Weight(g)	Terminals finish	Base plate finish	Shipping
81CNQ035	PRM2	8.6	Nickel plated	Nickel plated	48pcs / box
81CNQ035S2	PRM2	8.6	Pure Sn dipped (dipped heigh 6-8mm)	Nickel plated	48pcs / box
81CNQ040	PRM2	8.6	Nickel plated	Nickel plated	48pcs / box
81CNQ040S2	PRM2	8.6	Pure Sn dipped (dipped heigh 6-8mm)	Nickel plated	48pcs / box
81CNQ045	PRM2	8.6	Nickel plated	Nickel plated	48pcs / box
81CNQ045S2	PRM2	8.6	Pure Sn dipped (dipped heigh 6-8mm)	Nickel plated	48pcs / box
81CNQ035SL	PRM2-SL	5.3	Pure Sn plated	Pure Sn plated	100pcs / box
81CNQ040SL	PRM2-SL	5.3	Pure Sn plated	Pure Sn plated	100pcs / box
81CNQ045SL	PRM2-SL	5.3	Pure Sn plated	Pure Sn plated	100pcs / box
81CNQ035SM	PRM2-SM	5.6	Nickel plated	Nickel plated	48pcs / box
81CNQ035SMS2	PRM2-SM	5.6	Pure Sn dipped (dipped heigh 6-8mm)	Nickel plated	48pcs / box
81CNQ040SM	PRM2-SM	5.6	Nickel plated	Nickel plated	48pcs / box
81CNQ040SMS2	PRM2-SM	5.6	Pure Sn dipped (dipped heigh 6-8mm)	Nickel plated	48pcs / box
81CNQ045SM	PRM2-SM	5.6	Nickel plated	Nickel plated	48pcs / box
81CNQ045SMS2	PRM2-SM	5.6	Pure Sn dipped (dipped heigh 6-8mm)	Nickel plated	48pcs / box

Mechanical Dimensions PRM2 (Inches/Millimeters)





1 1

SYMBOL	Millimeters		Inches		
OTWDOL	Min.	Max.	Min.	Max.	
A	37.72	38.23	1.485	1.506	
В	5.	08	0.200		
С	0.62	1.02	0.024	0.040	
D	10.38	12.98	0.408	0.511	
E	1.78	2.28	0.070	0.090	
F	8.46	9.06	0.333	0.357	
G	9.24	9.85	0.363	0.388	
н	0.75	1.15	0.029	0.046	
I	3.19	4.19	0.125	0.165	
J	6.95	7.55	0.273	0.298	
к	2.40	2.60	0.094	0.103	
L	29.51	30.40	1.161	1.197	
м	3.75	4.33	0.147	0.171	

China - Germany - Korea - Singapore - United States

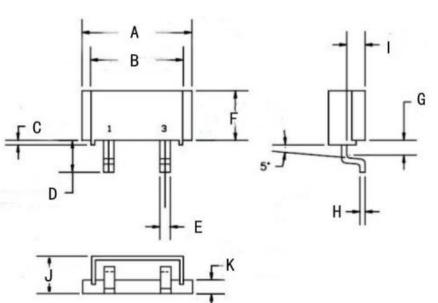
• http://www.smc-diodes.com - sales@ smc-diodes.com •



Technical Data Data Sheet N1060, Rev. C

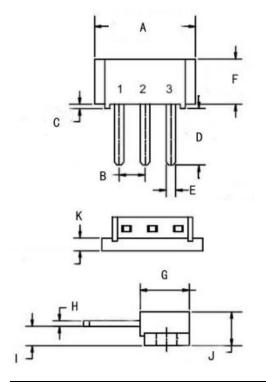


Mechanical Dimensions PRM2-SL (Inches/Millimeters)



SYMBOL	Millimeters		Inches		
OTMOOL	Min.	Max.	Min.	Max.	
А	19.70	20.30	0.776	0.799	
В	16.51	17.02	0.650	0.670	
С	0.62	1.02	0.024	0.040	
D	4.97	5.97	0.196	0.235	
E	1.78	2.28	0.070	0.090	
F	8.46	9.06	0.333	0.357	
G	2.04	2.54	0.080	0.100	
Н	0.75	1.15	0.029	0.045	
I	3.19	4.19	0.125	0.165	
J	6.95	7.55	0.274	0.297	
К	2.21	2.71	0.087	0.106	

Mechanical Dimensions PRM2-SM (Inches/Millimeters)



SYMBOL	Millimeters		Inches		
	Min.	Max.	Min.	Max.	
А	19.70	20.30	0.776	0.799	
В	5.08		0.200		
С	0.62	1.02	0.024	0.040	
D	10.38	12.98	0.408	0.511	
E	1.78	2.28	0.070	0.090	
F	8.46	9.06	0.333	0.357	
G	9.24	9.85	0.363	0.388	
н	0.75	1.15	0.029	0.045	
I	3.19	4.19	0.125	0.165	
J	6.95	7.55	0.273	0.298	
к	2.21	2.71	0.087	0.106	

• China - Germany - Korea - Singapore - United States •

http://www.smc-diodes.com - sales@ smc-diodes.com •



Technical Data Data Sheet N1060, Rev. C

81CNQ SERIES



DISCLAIMER:

1- The information given herein, including the specifications and dimensions, is subject to change without prior notice to improve product characteristics. Before ordering, purchasers are advised to contact the SMC Diode Solutions sales department for the latest version of the datasheet(s).

2- In cases where extremely high reliability is required (such as use in nuclear power control, aerospace and aviation, traffic equipment, medical equipment, and safety equipment), safety should be ensured by using semiconductor devices that feature assured safety or by means of users' fail-safe precautions or other arrangement.

3- In no event shall SMC Diode Solutions be liable for any damages that may result from an accident or any other cause during operation of the user's units according to the datasheet(s). SMC Diode Solution assumes no responsibility for any intellectual property claims or any other problems that may result from applications of information, products or circuits described in the datasheets.

4- In no event shall SMC Diode Solutions be liable for any failure in a semiconductor device or any secondary damage resulting from use at a value exceeding the absolute maximum rating.

5- No license is granted by the datasheet(s) under any patents or other rights of any third party or SMC Diode Solutions.

6- The datasheet(s) may not be reproduced or duplicated, in any form, in whole or part, without the expressed written permission of SMC Diode Solutions.

7- The products (technologies) described in the datasheet(s) are not to be provided to any party whose purpose in their application will hinder maintenance of international peace and safety nor are they to be applied to that purpose by their direct purchasers or any third party. When exporting these products (technologies), the necessary procedures are to be taken in accordance with related laws and regulations.

• China - Germany - Korea - Singapore - United States •

http://www.smc-diodes.com - sales@ smc-diodes.com -